FAM SERIES UCITS ICAV - AMUNDI EMERGING MARKETS BOND FAM FUND - L Dist - EUR Distributing **FACTSHEET**

30/09/2024

DIVERSIFIED

Key Information (Source: Amundi)

Net Asset Value (NAV): 91.35 (EUR) NAV and AUM as of: 30/09/2024 Assets Under Management (AUM): 330.90 (million EUR) ISIN code: IE00BFXY3K43

Benchmark:

5% JPM EURO CASH 1M + 95% JPM EMBI GLOBAL

DIVERSIFIED COMPOSITE

Risk & Reward Profile (SRRI) (Source: Fund Admin)

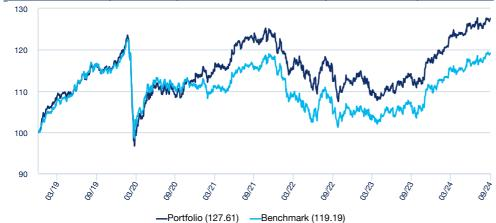
Lower risk, potentially lower rewards

Higher risk, potentially higher rewards

The SRRI represents the risk and return profile as presented in the Key Investor Information Document (KIID). The lowest category does not imply that there is no risk. The SRRI is not guaranteed and may change over time.

Returns (Source: Fund Admin) - Past performance does not predict future returns

Performance evolution (rebased to 100) from 02/01/2019 to 30/09/2024* (Source: Fund Admin)



Annualised Returns * (Source: Fund Admin)

	YTD	1 month	3 months	1 year	3 years	5 years	Since
Since	29/12/2023	30/08/2024	28/06/2024	29/09/2023	30/09/2021	30/09/2019	02/01/2019
Portfolio	8.62%	0.97%	0.94%	12.84%	0.94%	1.82%	4.33%
Benchmark	7.33%	0.98%	1.90%	12.11%	0.90%	0.42%	3.10%
Spread	1.30%	-0.01%	-0.96%	0.72%	0.04%	1.40%	1.23%
Calendar vea	Calendar year performance * (Source: Fund Admin)						

	2023	2022	2021	2020	2019
Portfolio	5.47%	-9.44%	7.62%	-1.71%	-
Benchmark	7.14%	-11.89%	5.39%	-3.31%	-
Spread	-1.66%	2.45%	2.23%	1.60%	-

^{*} Source: Fund Admin. Returns are annualised returns for periods exceeding 1 year (365 days basis). The above results pertain to full 12-month period per calendar year. All performances are calculated net income reinvested and net of all charges taken by the Sub-Fund. The value of investments may vary upwards or downwards according to market conditions.

Sub-Fund Statistics (Source: Amundi)

	Portfolio	Benchmark
Yield	7.78%	6.58%
Modified duration ¹	6.23	6.54
SWMD ²	18.09	15.87
Average rating ³	BB	BB+
Total portfolio holdings	339	-
Issuer number	179	-

¹ Modified duration (in points) estimates a bond portfolio's percentage price change for 1% change in yield ² SWMD: spread-weighted modified duration

3 Based on cash bonds and CDS but excludes other types of derivatives

Performance analytics (Source: Fund Admin)

	Inception to date
Maximum drawdown	-21.75%
Recovery period (days)	556
Worst month	03/2020
Lowest return	-15.33%
Best month	06/2021
Highest return	4.83%

Risk analysis (rolling) (Source: Fund Admin)

	1 year	3 years	5 years
Portfolio volatility	5.43%	7.28%	8.77%
Benchmark volatility	6.27%	7.44%	8.43%
Ex-post Tracking Error	2.23%	2.63%	2.73%
Portfolio Information ratio	0.28	0.01	0.50
Sharpe ratio	1.58	-0.15	0.09
Beta	0.81	0.92	0.99

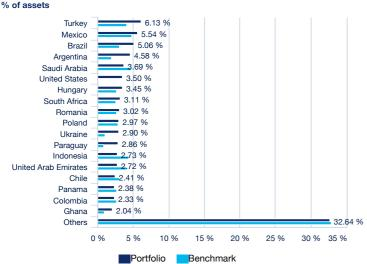




DIVERSIFIED

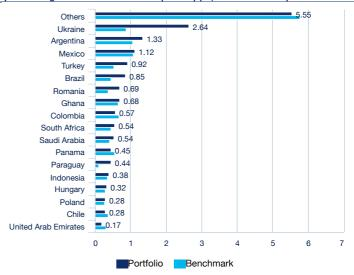
Portfolio breakdown by country (Source: Amundi)





^{*} Includes derivatives & credit default swaps.

Spread Weighted Modified Duration (SWMD) (%, source: Amundi) *



^{*} Includes derivatives & credit default swaps.

Global risk allocation per yield curve segment (Source: Amundi) *



^{*} Includes derivatives

Global risk allocation per yield curve (Source: Amundi) ***



^{***} Includes derivatives

Portfolio breakdown by credit rating (Source: Amundi) *



^{*} Includes Credit Default Swaps

Breakdown by rating & sector (Source: Amundi) *

	Investment grade	Speculative grade
	% of assets	% of assets
Industrials	7.48%	16.78%
Emerging govt. related	2.97%	2.49%
Emg sovereign (local)	0.22%	1.02%
Others	-	0.37%
Government related	0.51%	1.19%
Emg sovereign (external)	16.42%	29.48%
Utilities	1.99%	1.92%
CDS - Broad Market	-	0.00%
Treasuries	3.50%	0.58%
Financials	4.70%	2.43%
Total	37.80%	56.26%

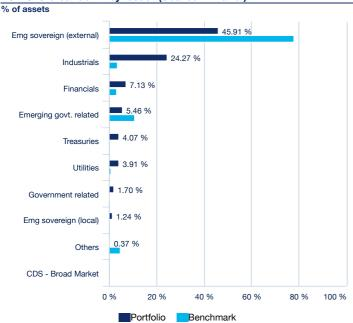
^{*} Includes Credit Default Swaps



DIVERSIFIED

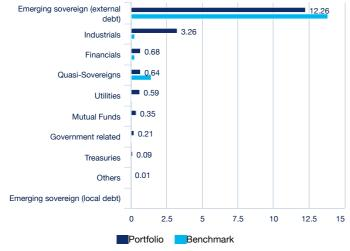
Sector allocation (Source: Amundi)

Portfolio breakdown by issuer (Source: Amundi) *



^{*} Includes Credit Default Swaps

Spread Weighted Modified Duration (SWMD) (%, source: Amundi) **



^{**} Includes Credit Default Swaps

	% of assets	% of assets (Index)
Emerging sovereign (external debt)	45.91%	77.68%
Emerging sovereign (ext debt)	45.91%	77.68%
Industrials	24.27%	3.45%
Energy	6.31%	2.50%
Basic materials	4.78%	0.14%
Transportation	2.68%	0.53%
Telecom. & technology	2.32%	-
Capital goods	2.10%	0.03%
Chemicals	2.10%	-
Consumer non-cyclical	1.51%	0.14%
Consumer staples	1.12%	0.11%
Media	0.79%	-
Automobiles	0.57%	-
Financials	7.13%	2.91%
Banks & building societies	3.47%	0.88%
Specialised financial	3.31%	1.92%
Real Estate	0.35%	-
Insurers	-	0.11%
Quasi-Sovereigns	5.46%	10.70%
Emerging govt. related : Industrials	3.21%	5.42%
Emerging Govt. Related Agencies	2.25%	3.05%
Emerging govt. related : Utilities	-	1.55%
Emerging govt. related : Financials	-	0.67%
Treasuries	4.07%	-
Treasuries	4.07%	-
Utilities	3.91%	0.63%
Utilities	3.91%	0.63%
Government related	1.70%	0.21%
Local authorities	0.96%	0.09%
Agencies	0.51%	0.12%
Supranationals	0.23%	-
Emerging sovereign (local debt)	1.24%	-
Emerging sovereign (local debt)	1.24%	-
Others	0.37%	4.43%
Others	0.37%	4.43%

Includes Credit Default Swaps



FAM SERIES UCITS ICAV - AMUNDI EMERGING MARKETS BOND FAM FUND - L Dist - EUR Distributing





Top 15 issuers (Source: Amundi)

	Sector	Country	% asset *
UNITED MEXICAN STATES	Emerging sovereign (external debt)	Mexico	3.52%
BRAZIL	Emerging sovereign (external debt)	Brazil	2.76%
ROMANIA	Emerging sovereign (external debt)	Romania	2.73%
HUNGARY (REPUBLIC OF)	Emerging sovereign (external debt)	Hungary	2.40%
UKRAINE	Emerging sovereign (external debt)	Ukraine	2.34%
PARAGUAY	Emerging sovereign (external debt)	Paraguay	2.28%
KINGDOM OF SAUDI ARABIA	Emerging sovereign (external debt)	Saudi Arabia	2.19%
ARGENTINA (REPUBLIC)	Emerging sovereign (external debt)	Argentina	2.19%
POLAND	Emerging sovereign (external debt)	Poland	2.16%
PANAMA	Emerging sovereign (external debt)	Panama	2.01%
YPF SA	Industrials	Argentina	1.86%
REPUBLIC OF TURKIYE/THE	Emerging sovereign (external debt)	Turkey	1.75%
EGYPT	Emerging sovereign (external debt)	Egypt	1.70%
DEMOC SOCIAL REP SRI LANKA	Emerging sovereign (external debt)	Sri Lanka	1.67%
COLOMBIA	Emerging sovereign (external debt)	Colombia	1.62%

^{*} Includes Credit Default Swaps

Top 25 currency risk allocation (% of assets) (Source: Amundi)





FAM SERIES UCITS ICAV - AMUNDI EMERGING MARKETS BOND FAM FUND - L Dist - EUR Distributing





Information (Source: Amundi)

Fund structure	ICAV Irish
Management Company	UBS Fund Management (Luxembourg) S.A.
Fund manager	Amundi UK Ltd
Custodian	BNP PARIBAS SECURITIES SERVICES DUBLIN
Sub-fund launch date	20/08/2018
Share-class inception date	20/08/2018
Sub-fund reference currency	USD
Share-class reference currency	EUR
Type of shares	Distribution
ISIN code	IE00BFXY3K43
Performance fees	No
Transaction costs	-
Conversion charge	
Danahmark inday parformance record	01/00/0010 - 05 000/ ID MODOAN FARD OLODAL DIVERSITED COMPOSITE - 5 000/ ID MODOAN

Benchmark index performance record

01/08/2018 : 95.00% JP MORGAN EMBI GLOBAL DIVERSIFIED COMPOSITE + 5.00% JP MORGAN EURO CASH 1M

Important information

This document is provided for information purposes only and does not constitute a recommendation, a solicitation, an offer, advice or an invitation to purchase or sell any units or shares of the fund (FCP), collective employee fund (FCPE), SICAV, SICAV sub-fund or SICAV investing primarily in real estate (SPPICAV) (collectively, "the Funds") described herein and should in no case be interpreted as such. This document is not a contract or commitment of any form. Information contained in this document may be altered without notice. The management company accepts no liability whatsoever, whether direct or indirect, that may arise from the use of information contained in this document. The management company can in no way be held responsible for any decision or investment made on the basis of information contained in this document. The information contained in this document is disclosed to you on a confidential basis and shall not be copied, reproduced, modified, translated or distributed without the prior written approval of the management company, to any third person or entity in any country or jurisdiction which would subject the management company or any of the funds, to any registration requirements within these jurisdictions or where it might be considered as unlawful. Not all of the funds are systematically registered in all jurisdictions of all investors. Investment involves risk. The past performances shown in this document, and simulations based on these, do not guarantee future results, nor are they reliable indicators of future performance. The value of an investment in units or shares of the funds may fluctuate according to market conditions and cause the value of an investment to go up or down. As a result, fund investors may lose all or part of the capital originally invested. All potential investors in the funds are advised to ascertain whether such an investment is compatible with the laws to which they are subject and the tax implications of such an investment prior to investing, and to familiaris

This material is solely for the attention of institutional, professional, qualified or sophisticated investors and distributors. It is not to be distributed to the general public, private customers or retail investors in any jurisdiction whatsoever nor to "US Persons". Moreover, any such investor should be, in the European Union, a "Professional" investor as defined in Directive 2004/39/EC dated 21 April 2004 on Markets In Financial Instruments ("MIFID") or as the case may be in each local regulations and, as far as the offering in Switzerland is concerned, a "Qualified Investor" within the meaning of the provisions of the Swiss Collective Investment Schemes Act of 23 June 2006 (CISA), and its implementing Ordinance of 22 November 2006 (CISO) and the FINMA's 2013/9 on distribution within the meaning of the legislation on Collective Investment. In no event may this material be distributed in the European Union to non "Professional" investors as defined in the MIFID or in each local regulation, or in Switzerland to investors who do not comply with the definition of "qualified investors" as defined in the applicable legislation and regulation.

